SMA_i

Average **SAG** Expenditure

per recipient exceeds other Ontario institutions

SMA_i U of T \$4,592

Other Ontario

\$1,873

91.3% **Retention Rate** (year 1 to year 2) SMA 75.2%

Graduation Rate

U of T is now at parity with

our Canadian peers (75.3%)

SMA

Ranked 13th

Times Higher Education Global Employability Ranking



Ranked 15th

QS - Graduate **Employability Ranking**

Actual SAG Expenditure = \$59.9M (part of >\$192M spent on student aid)

\$23.0 M \$9.5 M

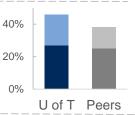
\$27.4 M

Additional Support -Second Entry

Additional Support -Direct Entry

Required Support -Direct & Second Entry

46% of students have done or plan to do a research project with a faculty member 0%



OSAP Participation by Parental income



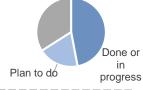
U of T supports a high proportion of students from low income families

2,279 students participated in outbound international exchange programs



66%

of senior year students have done or plan to participate in an internship, co-op, field experience, etc



19.7%

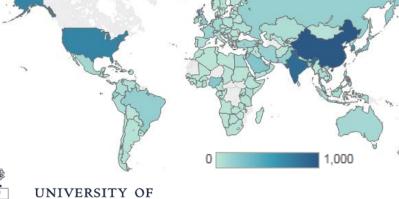
of students are International Students

Top 3 countries:

U of T international students are from:

- 1. China
- 2. India
- 3. United States





SMA₀ = SMA Ontario system metrics

SMA_i = SMA Institutional metrics

SMA;

SMA_i

SMA _i			5
University Rankings	Global Rank	Rank in Canada	Rank among public univ.
Times Higher Education (THE) – World University Ranking	22	1	9
QS – World University Ranking	31	1	18
Academic Ranking of World Universities (Shanghai Ranking)	23	1	10
U.S. News & World Report – Best Global Universities	20	1	10
National Taiwan University – NTU Ranking	4	1	1

one of only three universities in the world ranking in the top 30 of all 11 subjects of the THE subject rankings (alongside Columbia and Stanford)



Dominant share

of Canada's prestigious national and international research awards





universities for researchbased start-ups

more than 170 courses that cover entrepreneurship

SMA



#2 - Globally for the volume of published research

SMA

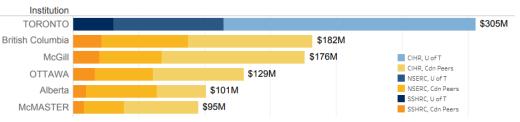
#3 - For the number of times cited

Tri-agency funding - #1 in Canada

SMA

\$1.2 billion in research funding

U of T and affiliated research hospitals



U of T's Credit **Ratings**

Aa2 Moody's Investor Service

AA+ Standard & Poor's

AA **Dominion Bond** Rating Service

pi.utoronto.ca Visit the website for

more information

